


# **ASSEMBLY INSTRUCTION**

# opticalCON DRAGONFLY®

Cable Assembly NKO2SMW-XP-\*

## 1 Assembly of the pulling tool FORP-XP



A Unscrew the male connector's anti-kink boot.

- B Remove the male connector's front housing.
  - We will need this male connector later for mount into the panel.

- © Place the pulling tool (FORP-XP to be ordered separately) on the male connector.
- **D** Screw the pulling tool on the male connector.
- E Pull the cable using the pulling tool to the panel on which male connector should be mounted. A snap hook can be attached.

#### **Pulling tool:**

• FORP-XP



BDA 632 Page 1



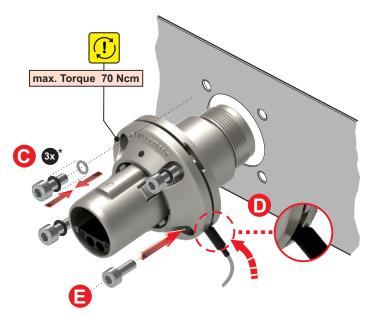
### 2 Chassis male assembly and panel mounting



Unscrew the pulling tool.

Insert the front housing into the panel cutout as described below and screw the connector to the front housing.

- A Position the large O-ring from the backside onto the chassis.
- (B) Place a small O-ring in the screw hole




- © Position the small O-rings onto the remaining 3 screws\*.
- Mount the chassis on the panel.Push the mounting eye into the slot.

Important: the O-ring is underneath.

**E** First position the screw without O-ring in the hole together with the mounting eye.

Secondly mount the other 3 screws and tighten all screws with 70 Ncm.



Position the connector housing into the front housing and tighten lightly.

- \* USE FOLLOWING SCREWS:
- M3 DIN 912 or
- UNC 4-40 PAN HEAD

BDA 632 Page 2





G Tighten the connector with the openend wrench.

Wrench size: 19 mm Torque: 10 Nm

Close the chassis with the sealing cover. When the connectors are mated, the sealing cover can be put together with the cable connector cover to keep the interior clean.



**CAUTION:** 

Laser radiation, do not look directly into beam of light!

Find more details on www.neutrik.com



Neutrik AG ш T: +423 / 237 24 24 F: +423/232 53 93 **Neutrik France** FR T: +33 1/4131 6750 F: +33 1/4131 0511 Neutrik USA Inc. USA T: +1 704 / 972 3050 F: +1704/438 9202 Neutrik Tokyo Ltd. T: +81 3/3663 4733 F: +81 3/3663 4796 UK T: +44 1983 / 811 441 DE/NL/AT/DK T: +49 8131 / 280 890 Neutrik (UK) Ltd. F: +44 1983/811 439 Neutrik Hong Kong Ltd. HK T: +852/2687 6055 F: +852/2687 6052 Neutrik Vertriebs GmbH F: +49 8131/280 830

Draft. Nr.: BDA 632 V2 | Update: 2021-12-16 | Data subject to change without prior notice. © 2021 NEUTRIK® NEUTRIK® are registered trademark of Neutrik AG. ALL RIGHTS RESERVED.

