

speakON[®] Connectors



speakON

Content

Page

speakON SPX Series, 2 & 4 Pole Cable Connector	4
speakON FC Series, 4 and 8 Pole Cable Connector	6
speakON Adapter, 4 & 8 Pole	7
speakON Chassis Connector, 2,4 & 8 Pole	8
speakON Combo	9
speakON STXX Series, 4 & 8 Pole Cable Connector 1	10
speakON STXX Series, 4 & 8 Pole Chassis Connector 1	11
Technical Data 1	12
Ordering Information:	
Cable Connectors 1	13
Accessories for Cable Connector 1	13
Chassis Connectors 1	14
Accessories for Chassis Connectors 1	15
Wiring 1	16

General information:

Definition, Abbreviation & Useful Information	17
Neutrik Part Number Guide	18
Neutrik Product Line	19

speakON[®] Connectors

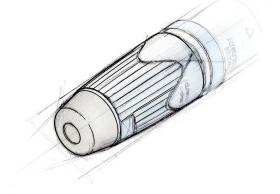


Introduction

The Neutrik speakON* Series, known in the professional audio industry as "The loudspeaker connector" has become the state of the art in speaker and amplifier connectivity. Introduced in 1987 speakON was invented by Neutrik as a result of customer demand for a reliable speaker connection. The pro audio market quickly realized the advantages of this completely new connection system.

The design is optimized for loudspeaker applications with an outstanding cost-performance ratio. As market leader for speaker connections we are proud to offer an all-encompassing product line for the specific needs of today's market. Recent designs such as the STXX series and the speakON Combo offer solutions for nearly every speaker application.





Integrated Design

One of Neutrik's goals is to create products that are easily distinguished from other manufacturers. We have successfully achieved this in our engineering efforts as well as the patent and trademark protection granted for our unique products. To further establish a clear difference between Neutrik and our competitor's products we give our customer the means to easily identify original Neutrik products. Therefore all of our new products such as the SPX and the STX series are designed according to the protected integrated design. (EU-Pat.: DM/057 379, US-Pat. Pending, CHINA-Pat.: 02305192.2 / 193.0/194.9 / 195.7)

Features & Benefits



Today's speakON series is a result of a continuous product improvement process. The principal idea has been kept and optimized with material and design modifications over the years.

- A traditional speakON stands for:
- Reliable and robust, easy and fast to assemble
- 2, 4 and 8 pole cable and chassis connectors in various versions
- Optimal "Quick Lock" system for speaker applications
- Neutrik proven and unique chuck type cable strain relief
- Outstanding cost-performance ratio
- De facto standard
- Meets all worldwide safety requirements (IEC, UL, ...)

Beyond that, the latest designs as the SPXX and STXX series offer:

- Up to 50 A current rating
- Only 3 parts with 1 piece strain relief design for even easier assembly
- Convertable right-angle version
- Weatherproof and extremely robust







Quick lock

Chuck type strain relief







Right angle conversion

speakON[®] SPX Series 2 & 4 Pole Cable Connector



NL2FX



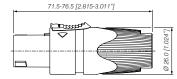
NL4FX



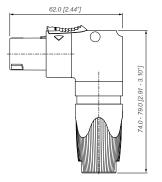
NL4FRX

- Current rating 40 A rms continuous
- Up to 50 A audio signal, duty cycle 50%
- Only 3 parts, easy to assemble
- High impact materials long-lasting and reliable
- Easy and extremely precise locking system "Quick Lock"
- Improved grip on latch
- 1 piece strain relief, chuck for 7 to 14.5 mm cable O.D.
- Color coding possible
- Improved screw-type termination for highest pull-out force
- Integrated design guarantees "Made by NEUTRIK®"





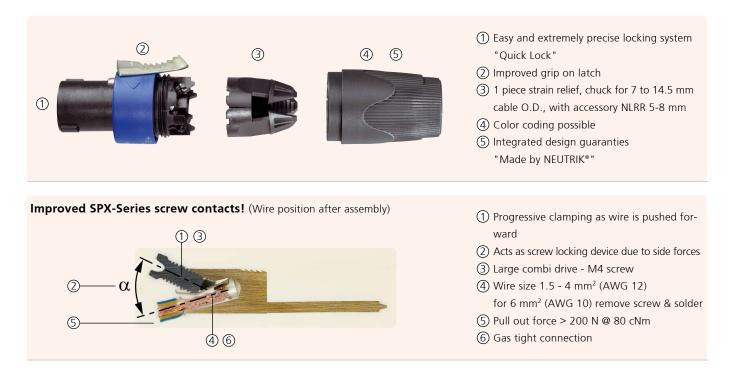
NL4FRX





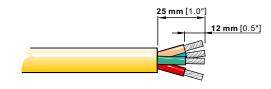
Design Criteria

This second generation of speakON connectors features higher current rating for the operation of high power speakers and amplifiers carrying more than 1`000 Watts. Only 3 parts make it fast and easy to assemble with a more reliable performance. Our unique design makes it possible to change easily and quickly from a straight connector to the right-angle version, even without disconnecting the cable.



Assembly

Prepare cable as shown.



HINT:

For easy wiring especially of thick cables, first screw on the inner contacts 1+ and 2+ and afterwards the outer contacts 1- and 2- !

Use screwdriver Pozidriv #1 only.











Glass reinforced housing

Quick lock

speakON° FC Cable Connector Series



NL4FC

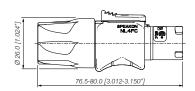
NL8FC

• Up to 30 A rms current rating

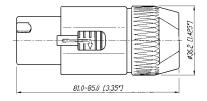
- Glass reinforced materials for housing and inserts
- Unique Neutrik chuck type strain relief
- Precise keyway for secure mating
- Accurate twist lock latching system
- 4 pole in new design with more ergonomic latch



NL4FC



NL8FC














1/4" Jack adapter

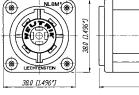
Extention coupler

speakON® Adapter













speakON



Reinforced locking

area



Nickel housing







Vertical PCB mount

speakON[®] Chassis Connector



NL2MDXX-V



NL4MDXX-H-3



NL4MPXX



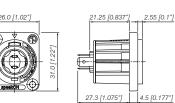


NL4MPRXX

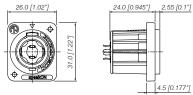
NL8MPRXX

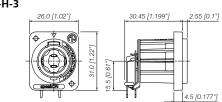
- Standard version up to 25 A rms, ultra high current version up to 50 A audio current
- Glass reinforced materials
- Precise keyway for secure mating
- Accurate twist lock latching system
- Metal front plate (8 pole) or metal insert in locking area (2 & 4 pole)
- Various mounting and wiring possibilities
- "Air tight design", optimized for speaker applications
- D or G panel cutouts to be easily mounted on audio industry standard panels

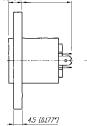
NL4MPXX



NL4MDXX-V-2

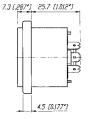








NL8MPRXX

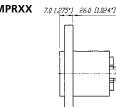






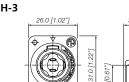
NL4MDXX-H-3

NL4MPRXX 7.0 [.275'] 26.0 [1.024']



















Locking key

PCB solder pins

speakON[®] Combo





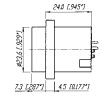
NLJ2MDXX-V

- D-size flange
- Compatible PCB layout and panel mount to NL4MD-V-1 (NL4MD-H)
- Cost saving combines two connectors in one housing
- \bullet Mates with all 2, 4 pole speakON* and 1/4" Phone Plugs
- PA-wiring: 1+ is connected to TIP, 1- to the SLEEVE
- PCB layout of NLJ2MD-V is compatible with NL4MD-V and PCB layout of NLJ2MD-H is compatible with NL4MD-H




Combines a speakON® and 1/4" Phone Jack – one for two

NLJ2MDXX-V










speak ON



Reinforced locking



Latch lock



XL-solder contacts





Protected latch

speakON[®] STXX Series Cable Connectors





NLT4MXX

NLT8FX



• Up to 30 A current rating

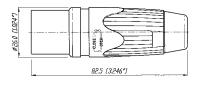
NLT4FXX-BAG

- Robust and durable all metal housing
- Sealing ring provides weatherproof IP 54 rating in mated condition on 4 pole version
- Reinforced metal quick lock system for ease and precise locking
- Extra large solder contacts for up to 6 mm² (AWG 10) wires
- Compatible with all available speakON products

Easy and extremely precise locking system "quick look", reinforced with metal

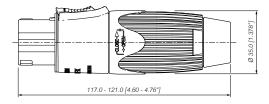
- (2) Improved grip on latch
- ③ 1 piece strain relief, chuck for cables from 9 to 16 mm O.D.
- (4) Extreme rugged "Touring Approved"
- 5 Rubber sealing boot
- 6 Integrated Design garanties "Made by NEUTRIK[®]"
- X-large solder contacts for up to 6 mm² (AWG 10) wires

NLT4MXX





NLT8FXX





V. Corioc

speakON









Robust metal housing

XL-solder contacts

1/4" flat tabs

speakON[®] STXX Series Chassis Connectors





NLT4FPXX-BAG

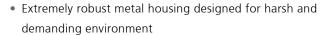
NLT4MPXX





NLT4MPXX-BAG

NLT8MPXX-BAG

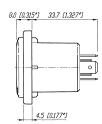



- Weatherproof design features sealing gaskets
- 4 type range also male cable connector and female receptacle on 4 pole version
- All-metal housing makes the STXX Series rugged and durable
- Weatherproof built-in gasket meets IP 54 protection class (4 pole)
- Ideal product for touring applications and harsh environments
- Best electrical performance up to 50 A audio current
- Uses precise "Quick Lock" system

NLT4FPXX

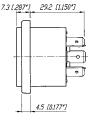
- Compatible with all currently available speakON products
- 4 pole version has UL recognized components, CSA listed

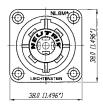


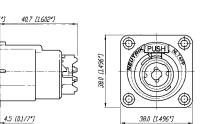



















Technical Data

Specification		SPX Series Cable Con.	STXX Series Cable Con.	FC	speakON Chassis + Combo	Adapter	STX Series Chassis
Electrical							
Number of contacts		2 + 4	4 + 8	4 + 8	2, 4, 8	2, 4, 8	4 + 8
Rated current per contact	40 A rms continuous	•	•	30 A	30 A**	15 A	•
CSA approved rating	25 A (4 pole) rms continuous	•	•	-	10 A	-	-
	50 A audiosignal, duty cycle 50%	6 •	•	40 A	40 A	30 A	•
Combo	15 A rms continuous	-	-	-	٠	-	-
Rated voltage	250 V ac	•	•	٠	٠	•	•
Contact resistance after lifetime	< 2 mΩ	•	•	≤ 3	≤ 3	≤ 3	•
Insulation resistance	> 1 GΩ	•	>100MΩ	•	•	•	>100MΩ
Dielectric strength	4 kVac peak	•	•	•	•	•	•
1/4" Jack	1.5 kV peak	-	-	-	-	٠	-
Mechanical							
Locking System	Quick lock (latch)	•	•	•	•	•	•
Life time (mating cycles)	> 5'000	•	•	•	•	•	•
Cable O.D. range (mm)	2 pole	6 - 10	-	-	-	-	-
cubic 0.D. runge (mm)	4 pole	7 - 14.5	9 - 16	6 - 15	-	_	_
	8 pole	- 14.5	8 - 20	8 - 20	-	_	_
Wiring	screw type terminals	- 4 mm ² (AWG 12)	- 20	4 mm ² (AWG 12)	• (ST)	_	_
Winnig	soldering		6 mm ² (AWG 10)		• (31)	-	•
	flat tabs for 3/16" FASTON [®] (4.8 x 0.5	. ,	omm ⁻ (AvvG IU)	4 mm² (Awg 12)	•	-	•
	flat tabs for 1/4" FASTON [®] (6.3 x 0.8	,	-	-	• (UC)	_	•
	PCB-version	-	-	-	• (UC)	-	•
Insertion / withdrawal force	Combo Jack: $\leq 20 \text{ N} / > 10 \text{ N}$	-	-	-	•	-	•
Cable retention force	≥ 220 N*	•	•	•	-	-	-
Material							
Housing	Polyamide UL94 V-0	-	-	•	•	•	-
Housing	Polyamide UL94 V-0 PBTP 20% GR	-	-	•	•	•	-
Housing					• - -	•	- -
Housing	PBTP 20% GR	•	-	-	-	-	-
-	PBTP 20% GR Zinc diecast (ZnAl4Cu1)	•	-	-	-	-	•
-	PBTP 20% GR Zinc diecast (ZnAl4Cu1) Polyamide PA 6 30% GR	• (8 pole) -	-	- -	- -	-	•
Insert	PBTP 20% GR Zinc diecast (ZnAl4Cu1) Polyamide PA 6 30% GR PBTP 20% GR	• (8 pole) -	- • •	- - -	- -	-	- • •
Insert	PBTP 20% GR Zinc diecast (ZnAl4Cu1) Polyamide PA 6 30% GR PBTP 20% GR Brass (CuZn39Pb3)	• (8 pole) -	- • •	- - - •	- - - -	- - - -	- • -
Insert	PBTP 20% GR Zinc diecast (ZnAl4Cu1) Polyamide PA 6 30% GR PBTP 20% GR Brass (CuZn39Pb3) Bronze (CuSn6)	• (8 pole) -	- • • • •	- - - •	- - - - -	- - - -	- • • -
Insert Contacts	PBTP 20% GR Zinc diecast (ZnAl4Cu1) Polyamide PA 6 30% GR PBTP 20% GR Brass (CuZn39Pb3) Bronze (CuSn6) Spring copper	• (8 pole) - • -	- • • • •	- - - - - -	- - - - • • (UC)	- - - - - -	- • - - •
Insert Contacts Contact plating	PBTP 20% GR Zinc diecast (ZnAl4Cu1) Polyamide PA 6 30% GR PBTP 20% GR Brass (CuZn39Pb3) Bronze (CuSn6) Spring copper 4 µm Ag	• (8 pole) - • - - •	- • • • • •	- - - - - - -	- - - - • • (UC)	- - - - - - -	- • • • •
Insert Contacts Contact plating Locking Element	PBTP 20% GR Zinc diecast (ZnAl4Cu1) Polyamide PA 6 30% GR PBTP 20% GR Brass (CuZn39Pb3) Bronze (CuSn6) Spring copper 4 µm Ag Zinc diecast (ZnAl4Cu1)	(8 pole) - - - - - -	- - - - - - - - - - - - - - - - - - -	- - - - - - - - -	- - - - • • (UC)	- - - - - - -	- - - - - • • • • • •
Insert Contacts Contact plating Locking Element Chuck Bushing	PBTP 20% GR Zinc diecast (ZnAl4Cu1) Polyamide PA 6 30% GR PBTP 20% GR Brass (CuZn39Pb3) Bronze (CuSn6) Spring copper 4 µm Ag Zinc diecast (ZnAl4Cu1) Polyacetal (POM)	• (8 pole) - • • • • •	- - - - - - - - - - - - - - - - - - -	- - - - - - - - - - - - - - - - - - -	- - - - (UC) - - - - -	- - - - - - - - - - - -	- - - - • • (FP)
Insert Contacts Contact plating Locking Element Chuck Bushing E n v i r o n m e n t	PBTP 20% GR Zinc diecast (ZnAl4Cu1) Polyamide PA 6 30% GR PBTP 20% GR Brass (CuZn39Pb3) Bronze (CuSn6) Spring copper 4 µm Ag Zinc diecast (ZnAl4Cu1) Polyacetal (POM) Polyamide (PA 6 15% GR)	• (8 pole) - - - - • • •	- - - - - - - - - - - - - - - - - - -	- - - - - - - - - - - - - - - - - - -	- - - - (UC) - - - -	- - - - - - - -	- - - - (FP) -
Insert Contacts Contact plating Locking Element Chuck Bushing E n v i r o n m e n t Temperature range	PBTP 20% GR Zinc diecast (ZnAl4Cu1) Polyamide PA 6 30% GR PBTP 20% GR Brass (CuZn39Pb3) Bronze (CuSn6) Spring copper 4 µm Ag Zinc diecast (ZnAl4Cu1) Polyacetal (POM) Polyamide (PA 6 15% GR)	• (8 pole) - - - - - - - - - - - - - - - - - - -	- - - - - - - - - - - - - - - - - - -	- - - - - - - - - - - - - - - - - - -	- - - - (UC) - - - - -	- - - - - - - - - - - -	- - - - • • (FP)
Insert Contacts Contact plating Locking Element Chuck Bushing	PBTP 20% GR Zinc diecast (ZnAl4Cu1) Polyamide PA 6 30% GR PBTP 20% GR Brass (CuZn39Pb3) Bronze (CuSn6) Spring copper 4 µm Ag Zinc diecast (ZnAl4Cu1) Polyacetal (POM) Polyamide (PA 6 15% GR)	• (8 pole) - - - - • • •	- - - - - - - - - - - - - - - - - - -	- - - - - - - - - - - - - - -	- - - - (UC) - - - -	- - - - - - - - -	- - - - (FP) - -
Insert Contacts Contact plating Locking Element Chuck Bushing E n v i r o n m e n t Temperature range Protection class	PBTP 20% GR Zinc diecast (ZnAl4Cu1) Polyamide PA 6 30% GR PBTP 20% GR Brass (CuZn39Pb3) Bronze (CuSn6) Spring copper 4 µm Ag Zinc diecast (ZnAl4Cu1) Polyacetal (POM) Polyamide (PA 6 15% GR) -30 °C to +80 °C IP 54 (mated condition) IP 50 (8 pole, mated cond.)	 (8 pole) - -	- - - - - - - - - - - - - - - - - - -	- - - - - - - - - - - - - - - - - - -	- - - - - - (UC) - - -	- - - - - - - - - - - -	- - - - - - - - - - - - - -
Insert Contacts Contact plating Locking Element Chuck Bushing E n v i r o n m e n t Temperature range Protection class Flammability	PBTP 20% GR Zinc diecast (ZnAI4Cu1) Polyamide PA 6 30% GR PBTP 20% GR Brass (CuZn39Pb3) Bronze (CuSn6) Spring copper 4 µm Ag Zinc diecast (ZnAI4Cu1) Polyacetal (POM) Polyamide (PA 6 15% GR) -30 °C to +80 °C IP 54 (mated condition) IP 50 (8 pole, mated cond.) UL94HB (*: UL94 V-0)	 (8 pole) - -	- - - - - - - - - - - - - - - - - - -	- - - - - - - - - - - - - - -	- - - • • (UC) • - - -	- - - - - - - - - - -	- - - - - - - - -
Insert Contacts Contact plating Locking Element Chuck Bushing E n v i r o n m e n t Temperature range Protection class Flammability Finger- Safety	PBTP 20% GR Zinc diecast (ZnAI4Cu1) Polyamide PA 6 30% GR PBTP 20% GR Brass (CuZn39Pb3) Bronze (CuSn6) Spring copper 4 µm Ag Zinc diecast (ZnAI4Cu1) Polyacetal (POM) Polyamide (PA 6 15% GR) -30 °C to +80 °C IP 54 (mated condition) IP 50 (8 pole, mated cond.) UL94HB (*: UL94 V-0) IP2X/IEC 61984	 (8 pole) - -		- - - - - - - - - - - - - - - -	- - - - (UC) - - - - -	- - - - - - - - - - -	- - - - - - - - -
Insert Contacts Contact plating Locking Element Chuck Bushing E n v i r o n m e n t Temperature range	PBTP 20% GR Zinc diecast (ZnAI4Cu1) Polyamide PA 6 30% GR PBTP 20% GR Brass (CuZn39Pb3) Bronze (CuSn6) Spring copper 4 µm Ag Zinc diecast (ZnAI4Cu1) Polyacetal (POM) Polyamide (PA 6 15% GR) -30 °C to +80 °C IP 54 (mated condition) IP 50 (8 pole, mated cond.) UL94HB (*: UL94 V-0)	 (8 pole) - -	- - - - - - - - - - - - - - - - - - -	- - - - - - - - - - - - - - -	- - - • • (UC) • - - -	- - - - - - - - - - -	- - - - - - - - -

Ordering Information Cable Connectors

SPX Series

NL2FX	2 pole	Cable connector with chuck and blue bushing, intermates with 4 pole chassis connector and
		makes contact with +1/-1
NL4FX	4 pole	Cable connector with chuck and black bushing
NL4FX-2	4 pole	Cable connector with chuck and red bushing
NL4FX-4	4 pole	Cable connector with chuck and yellow bushing
NL4FX-5	4 pole	Cable connector with chuck and green bushing
NL4FX-9	4 pole	Cable connector with chuck and white bushing
NL4FRX	4 pole	Right-angle cable connector with chuck and black bushing

FC Series

NL4FC	4 pole	Cable connector with latch lock
NL8FC	8 pole	Cable connector with latch lock

Adapters

NA4LJX	4/2 pole	Adapter from speakON cable connector to 2 pole 1/4" Jack, wiring: +1 to TIP and -1 to SLEEVE
NL4MMX	4 pole	Lockable coupler to extend two 4 pole cables
NL8MM-BAG	8 pole	Coupler to extend two 8-pole cables, black-chrome metal housing, chuck and bushing

STX Series

NLT4FXX	4 pole	Female cable connector, nickel metal housing, chuck and bushing
NLT4FXX-BAG	4 pole	Female cable connector, black-chrome metal housing, chuck and bushing
NLT4MXX	4 pole	Male cable connector, nickel metal housing, chuck and bushing
NLT4MXX-BAG	4 pole	Male cable connector, black-chrome metal housing, chuck and bushing
NLT8FX	8 pole	Female cable connector, nickel metal housing, chuck and bushing
NLT8FX-BAG	8 pole	Female cable connector, black-chrome metal housing, chuck and bushing
NLT8MX-BAG	8 pole	Male cable connector, black-chrome metal housing, chuck and bushing

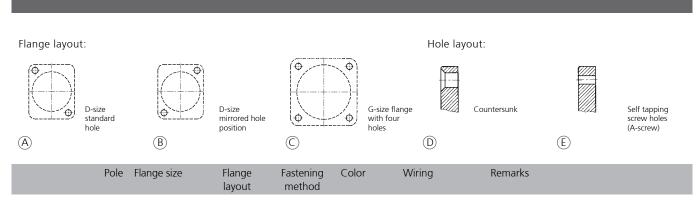
Accessories



for the right-angle version of the SPX Series.
ndard), white, red, green and yellow.
I conversion kit for changing the straight connector NL4FX into a right-angle version without
rom the insert.
n ring for NL4FX for thin loudspeaker cables with an O.D. of 5 to 8 mm
ing the bushing of the speakON NL4FC and the powerCON 20A cable connectors.
it bushing for NL4FC
Red, 3 - Orange, 4 - Yellow, 5 - Green, 6 - Blue, 7 - Violet, 8 - Grey, 9 - White; Must be ordered in multiples of 100.
n r n n i



Ordering Information Chassis Connectors



Traditionally

NL2MPXX	2	D-size	А	D	black	3/16" flat tabs*	Does not intermate with 4-pole cable connector
NL2MDXX-H-3	2	D-size	А	E	black	horizontal PCB	Does not intermate with 4-pole cable connector
NL2MDXX-V	2	D-size	А	D	black	vertical PCB	Does not intermate with 4-pole cable connector
NL2MDXX-V-3	2	D-size	А	E	black	vertical PCB	Does not intermate with 4-pole cable connector
NL4MPXX	4	D-size	А	D	black	3/16" flat tabs*	
NL4MPXX-3	4	D-size	А	E	black	3/16" flat tabs*	
NL4MDXX-H-2	4	D-size	В	E	black	horizontal PCB	
NL4MDXX-H-3	4	D-size	А	E	black	horizontal PCB	
NL4MDXX-V	4	D-size	А	D	black	vertical PCB	
NL4MDXX-V-3	4	D-size	А	E	grey	vertical PCB	
NL4MDXX-V-2	4	D-size	В	E	black	vertical PCB	
NL4MPXX-ST	4	D-size	А	D	black	screw terminal	
NL4MPXX-UC	4	D-size	А	D	black	1/4" flat tabs*	Ultra high current, up to 40 A rms
NL4MPRXX	4	round G-size flange	С	D	black	3/16" flat tabs*	
NL8MDXX-V	8	square G-size flange	С	D	Ni	vertical PCB	
NL8MDXX-V-BAG	8	square G-size flange	С	D	black chrome	vertical PCB	
NL8MDXX-V-3	8	square G-size flange	С	E	Ni	vertical PCB	
NL8MPRXX	8	square G-size flange	С	D	Ni	3/16" flat tabs*	
NL8MPRXX-BAG	8	square G-size flange	С	D	black chrome	3/16" flat tabs*	

STX Series

NLT4MPXX	4	square G-size flange	С	D	nickel	1/4" flat tabs*
NLT4MPXX-BAG	4	square G-size flange	С	D	black chrome	1/4" flat tabs*
NLT4MDXX-V-3	4	square G-size flange	С	E	nickel	vertical PCB
NLT4MDXX-V	4	square G-size flange	С	D	nickel	vertical PCB
NLT4FPXX	4	square G-size flange	С	D	nickel	solder contacts
NLT4FPXX-BAG	4	square G-size flange	С	D	black chrome	solder contacts
NLT4FD-V-BAG	4	square G-size flange	С	D	black chrome	vertical PCB
NLT8MPXX	8	square G-size flange	С	D	nickel	1/4" flat tabs*
NLT8MPXX-BAG	8	square G-size flange	С	D	black chrome	1/4" flat tabs*
NLT8FPXX-BAG	8	square G-size flange	С	D	black chrome	solder contacts

*: flat tabs to be used with FASTON® connectors or to solder the wire (FASTON® is a trademark of AMP Inc.)

Ordering Information Chassis Connectors

	Pole	Flange size	Flange layout	Fastening method	Color	Wiring	Remarks	
Combo Serie	s							
NLJ2MDXX-V	2	D-size	А	E	green	vertical PCB		
NLJ2MD-V-1	2	D-size	А	E	grey	vertical PCB		
NLJ2MDXX-H	2	D-size	А	E	green	horizontal PCB		

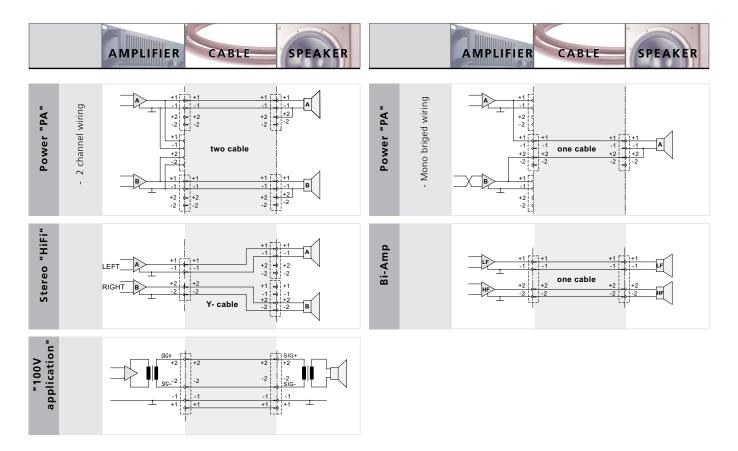
Accessories

مرا د	Se anna 1	► ? {	- Ale	$\langle \rangle$		
A-Screw-1-8	E-Screw1-12Ni	E-Screw1-12B	NLFASTON	MFD	NDL	SCL
0,						
SCDR	SCD>	(SCCD-W		SCDP-*	
SCNLT	Example: SCNLT	+ NLT4MP*		00000	JZP1RU-12	200
A-Screw-1-8	Black self tapping PLAST (A, AA and speakON Co		05 tri-rondular confi	guration, 8 mm long	panhead, for rear pa	nel mount
E-Screw1-12NI	Nickel self-tapping PLAST		w 2.9 x 12 for rear pa	nel mount, only suitabl	e for panels with count	ersunk thru holes
E-Screw1-12B	Black self-tapping PLASTI					
NLFASTON	FASTON [®] receptacle for		ock" for use with N	l4MP, NL4MPR, NL8I	MPR, Pack of 100 pcs	5.
MFD NDL	M3 mounting frame for dummyPLUG for 2 & 4		or			
NZP1RU-8	Panel 1RU housing with		.01			
NZP1RU-12	Panel 1RU housing with		S			
SCL	Plastic sealing cover to p			noisture		
SCDR	Rear end protection co	ver for D-size chas				
SCDP-*	D-Size sealing gaskets, c					
SCDX	Hinged cover seals D-siz					
SCCD-W	Spring-loaded cover to s	eals for D-size chass	is Connectors, IP 65	ated		
SCNLT	Gasket for NLT4MP			a mulala an analia 🛛 🖓	internet also as (* 1	
	(To make a cabinet with	•	-	÷		
	(*: 0- black, 2- red, 4- yello	w, 5- green, 6- blue, 9-	white)	*PLASTITE [®] is a reg	istered trademark of	SFS Unimarket

Wiring Suggestion

Positive signal on speaker pin "+" produces positive waveform from driver (moves cone outwards) "+" = In phase (high) "-" = Ground (out of phase, low) Lower numbers for lower frequencies.

	AMPLIFIER	CABLE	SPEAKER
Stereo ("HiFi")	one NL4MP socket left channel pins 1+/1- right channel pins 2+/2-	NL4FC on amplifier end, four conductor cable splits into two pairs with NL4FX on each end	one NL4MP per speaker left speaker pins 1+/1- right speaker pins 2+/2-
POWER ("PA") Standard	three NL4MP sockets "A" socket: left channel pins 1+/1- "B" socket: right channel pins 1+/1-	a two-conductor cable for each channel with NL4FX on both ends	NL4MP pins 1+ to speaker coil "+" NL4MP pins 1- and 2+ to speaker coil "-"
Bridged mono	"M" socket: left channel pins 1+/1- right channel pins 2+/2-	a special two-conductor cable, on both ends wired to pin 1+/2+ of NL4FX	NL4MP pin 1+ to speaker coil "+" NL4MP pins 1- and 2+ to speaker coil "-"
Bi-Amp	one NL4MP socket low frequency pins 1+/1- high frequency pins 2+/2-	a four-conductor cable on both ends wired to pins 1+/1-, 2+/2- of NL4FX	one NL4MP socket low frequency pins 1+/1- high frequency pins 2+/2-
4 Way System	one NL8MPR socket low frequency pins 1+/1- low mid frequency pins 2+/2- high mid frequency pins 3+/3- high frequency pins 4+/4-	an eight-conductor cable wired on both ends to pins 1+/1-, 2+/2-, 3+/3-, 4+/4- of NL8FC	one NL8MPR socket low frequency pins 1+/1- low mid frequency pins 2+/2- high mid frequency pins 3+/3- high frequency pins 4+/4-



Definitions, Abbreviations & Useful Information

ELEMENTS		MEASUREME	NT LEGE	ND
Ag	Silver	N	Newton	
Al	Aluminium	Ω	Ohm	
Au	Gold	μ	Micro	
Со	Cobalt	OD	Outside	Diameter
Cr	Chromium	m	Meter(s)	
Cu	Copper	k	Kilo	
Ni	Nickel			
Р	Phosphorus	ENGLISH TO I	METRIC	CONVERSIONS
Pb	Lead			
Pd	Palladium	1/8 inch	3.175	millimeters (mm)
Sn	Tin	1/4 inch	6.35	millimeters (mm)
Zn	Zinc	1 inch	25.4	millimeters (mm)
SS	Stainless Steel		2.54 cm	1 inch
		1 foot	30.48	centimeters (cm)
ALLOYS, PLA	STICS, POLYMERS		0.305	meter (m)
		6 foot	1.828	meters (m)
Brass (Alloy)	CuZn39Pb3	50 foot	15.24	meters (m)
Bronze (Alloy)	CuSn6	100 foot	30.48	meters (m)
Ck 67	Carbon Steel	1000 foot	304.8	meters (m)
EPDM	Ethylene Propylene			
GR	Glass Reinforced	METRIC TO E	NGLISH	CONVERSIONS
PA	Polyamide			
PBTP	Polybutylene Terephthalate	1 centimeter	0.3937	inches
РОМ	Polyacetal	1 meter	39.37	inches
PTFE	PolyTetraFluoroEthylene (TEFLON)	3.281 meter	10	feet
PUR	Polyurethane	10 meters	32.808	feet
		50 meters	164.041	feet
		100 meters	328.084	feet

OTHER ABBREVIATIONS

UL®	Underwriters Laboratories	10	ENEC – European norms electrical
IP Rating	Ingress Protection rating for objects and		certification, demonstrates compliance
	water ACC IEC529/EN60529		with European safety standards.
IEC	International Electrotechnical Commission	DYE	VDE Association for Electrical, Electronic
	is the international standards and		and Information Technologies e.V.
	conformity assessment body for all fields	AWG	American Wire Gauge
	of electrotechnology		
<i>91</i>	UL Recognized Component Mark		

NEUTRIK, crystalCON[®], etherCON[®], maxCON[®], miniCON[®], nanoCON[®], neutriCON[®], opticalCON[®], powerCON[®], powerCON[®], TOP[®], DiWA[®], XIRIUM[®], are registered trademarks of Neutrik AG.



Neutrik[®] Part Number Guide

NC3FAH1-B-0-D				
		Packaging:	D	Cable connector: bulk packed
		Assembly:	D	Chassis connector: disassembled push latch
		Retention:	w/o	Latch lock
			-0	Retention spring
			-DA	Asymmetric PUSH
	_	Shell:	В	Black shell, gold contacts
			BAG	Black shell, silver contacts
		Grounding:	0	Separate ground contact connected to shell, male only
			1	Pin 1 & panel & shell connected, no separate ground contact
			2	Separate ground contact connected to shell & panel, separate Pin 1
			E	Additional ground contacts
			w/o number	No ground / shell contact (except 4/5 pole), female only
		Termination:	Н	Horizontal PCB mount
			HL	Laterial left PCB mount
			HR	Laterial right PCB mount
			L	Solder cups
			v	Vertical PCB mount
			Y	IDC for wires (no ground)
			М3	Mounting holes with M3 thread
			M25	Mounting holes with M2.5 thread
			-	Not applicable
		Series:	A, AA, B, D, DL, DLX, MPR, P, PX, RX, X, XX	
		Gender:	F	Female
			М	Male
		Number of Contacts	: 2, 3, 4, 5, 6, 7, 8	
		Connector Type:	Α	Adapter
			AC	powerCON®
			В	BNC
			C	XLR
			D	dummyPLUG
			E	etherCON® - RJ45
			F	RCA / CINCH
			J (MJ, RJ, SJ)	Jack
			ĸ	Cable Assembly
			L	speakON [®] - Loudspeaker
			м	Module
			O P	opticalCON - Fiber Optic Connector Plug
			-	5
			PP	Patch Panel Circular Connector
			R T	Transformer
			ТОР	True Outdoor Protection
			IOF	

Definitions, abbreviations & useful information see page 17.



Neutrik[®] Product Line





The premium brand of the Neutrik Group

LIECHTENSTEIN (HEADQUARTERS) Neutrik AG, Im alten Riet 143, 9494 Schaan T +423 237 24 24, F +423 232 53 93, neutrik@neutrik.com

GERMANY / NETHERLANDS / DENMARK / AUSTRIA

Neutrik Vertriebs GmbH, Felix-Wankel-Strasse 1, 85221 Dachau, Germany T +49 8131 28 08 90, neutrik@neutrik.de

GREAT BRITAIN

Neutrik (UK) Ltd., Westridge Business Park, Cothey Way Ryde, Isle of Wight PO33 1 QT T +44 1983 811 441, sales@neutrik.co.uk

FRANCE

Neutrik France SARL, 52 rue d'aguesseau, 1er etage, 92100 Boulogne-Billancourt T +33 1 41 31 67 50, info@neutrik.fr

USA / CANADA / SOUTH AMERICA

Neutrik USA Inc., 4115 Taggart Creek Road, Charlotte, North Carolina, 28208 T +1 704 972 30 50, info@neutrikusa.com

JAPAN

Neutrik Limited, Yusen-Higashinihonbashi-Ekimae Bldg., 3-7-19 Higashinihonbashi, Chuo-ku, Tokyo 103 T +81 3 3663 47 33, mail@neutrik.co.jp

HONG KONG

Neutrik Hong Kong LTD., Suite 18, 7th Floor Shatin Galleria Fotan, Shatin T +852 2687 6055, sales@neutrik.com.hk

CHINA

Ningbo Neutrik Trading Co., Ltd., Shiqi Street, Yingxian Road West Fengjia Village, Hai Shu District, Ningbo, Zhejiang, 315153 T +86 574 88250833, sales@neutrik.com.cn

ASSOCIATED COMPANIES

Contrik AG Steinackerstrasse 35, 8902 Urdorf, Switzerland T +41 44 736 50 10, contrik@contrik.ch

H. Adam GmbH Felix-Wankel-Straße 1, 85221 Dachau, Germany T +49 08131 28 08-0, anfrage@adam-gmbh.de

CONNEX GmbH Elbestraße 12, 26135 Oldenburg, Germany T +49 441 - 380398-0, info@connex.de



www.neutrik.com